READING COMPREHENSION literacy centers

Property into	3: HAVE FUN!!!
	3. Complete your chart by writing about 3 causes and possible effects from the text
*	you just read
	Student Answer Page
	Student Answer page Use this page to complete your literacy center activity Name: Bailer Date: Man a
	nome:
	Cause and Effect Lesson Number:
	Use this space to complete step 2 from your literacy center activity c
	Causes: Effects: 1: 20060: Effects
	Mus Said not to Clover Stay on 2:
	diab are the lance bot and 3:
A REAL PROPERTY OF	fence. It wasn't over at first 3. Complete your chart by writing about 3 safe.
60 20	You ju
OGAS-	2. It rained alot a rainceat. Danced
JOR	in puddles let harder

CAUSE AND EFFECT Out of this World



***** This purchase is for one teacher only. ******

*** This resource is <u>not to be shared</u> with colleagues or used by an entire grade level, school, or district without purchasing the proper number of licenses.

To share this resource with colleagues you must:

- I. Go to 'My TpT' on the top right of your screen
- 2. Click on 'My Purchases'
- 3. Click the 'Buy Additional Licenses' button
- 4. Purchase a discounted license for each colleague you plan to share this resource with
- *** The license in not transferrable to another person.
- *** If you are a coach, principal, or district interested in a <u>site license</u>, please contact me for a quote at <u>jenbengel5@gmail.com</u>.
- *** This resource may not be uploaded to the internet in any form, including classroom/personal websites and network drives.

This Resource is NOT to be:

- Used by an entire grade level, school, or district without purchasing the proper number of licenses.
- · Resold or redistributed
- · Modified and resold
- · Shared on databases, where individuals other than the purchaser have access

I work very hard to provide you with high-quality, time-saving resources and I greatly appreciate your support. Thank you for respecting my work and for respecting my terms of use!

Jen Bengel

Rationale:

This resource is designed for you to use during a small group or partner setting. The comprehension skills are set up in 'I Can' statements. Each comprehension skill focuses on 5 key 'I Can' activities, with 2 special bonus "I Can" activities.

Each of the 5 key 'I Can' activities match the mini units for mastery in my store, at www.miniunitsformastery.com

These literacy center comprehension activities are PERFECT for using in small groups or partner settings to reinforce the comprehension lessons from your whole group instruction.

The best part?? Students can use these over and over with any text they are reading, since the focus is on comprehension skills that can be applied to any text!

These also work great to support comprehension during guided reading, literacy centers, literature circles, partner reading, and so much more!

Included in this Resource:

- I. 5 key 'I Can' comprehension activities with student-friendly directions for easy use.
- 2. 3 bonus 'I Can' comprehension activities to challenge your readers!
- 3. A full page version of a general template for students to respond to each of the activities.
- 4. A student-friendly checklist to track completing each 'I Can' activity.
- 5. A teacher-friendly page for tracking students' progress with the 'I Can' activities.
- 6. Printable labels and simple directions for setting up the comprehension 'I Can' activities.

Thank you so much to these amazing artists, whose work is found in this resource!!







Copyright: Out of This World Literacy (Jen Bengel)

SET UP THE CENTERS:

Step 1: print on cardstock Step 2: Laminate Step 3: hot glue to boxes

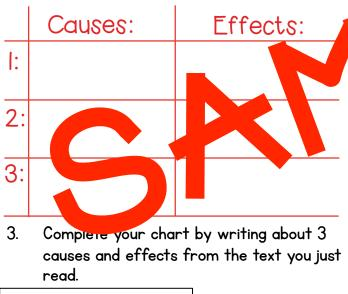
USE & EFFECT center
I can ask and answer questions to hold on the rest of the r
Peoders these in a 2 1. Read to the text carefully.
I can find examples of cause and effect means I can find example both cause and effect means I can find example both cause and of the reading I can find example during and other reading I causes: Possible Effects: I causes in the text carefully. I causes in the text carefully is an example in the text carefully is a start of text of the text carefully is a start of text of te

I can find examples of cause and effect in a text and tell what both cause and effect means.

Readers understand what cause and effect means so that they can begin thinking about cause and effect relationships during and after reading.

DIRECTIONS:

- I. Read the text carefully.
- 2. Make a T-chart on your answer page and label it like this example:



Lesson I: Cause & Effect

I can make predictions about possible effects in a text by thinking about each cause.

Readers make predictions about possible effects in a text so that they can think about what might happen based on events.

DIRECTIONS:

3:

3.

- I. Read the text careful
- 2. Make a T-chart on your answer page and label it like this example

Poss

Complete your chart by writing about 3 causes and possible effects from the text you just read.

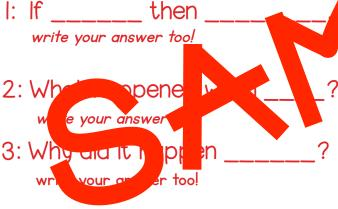
Lesson 2: Cause & Effect

I can ask and answer questions to help me think about cause and effect relationships in a text.

Readers ask and answer questions that relate to cause and effect so that they can understand how these events are connected.

DIRECTIONS:

- I. Read the text carefully.
- 2. Make a list of questions on your student page like the ones below. Fill in the blanks.



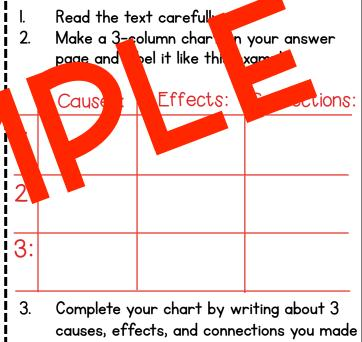
3. Answer each question on the student sheet. Use your best thinking!

Lesson 3: Cause & Effect

I can make personal connections to cause and effect relationships in a text.

Readers make connections to cause and effect events in a text so they can see how their experiences are alike and different from the text.

DIRECTIONS:



to each set from the text you just read.

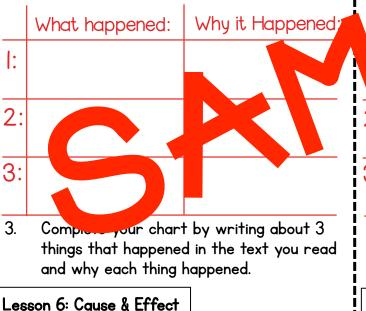
Lesson 4: Cause & Effect

I can tell what happened in a text and tell why it happened.

Readers identify what happened in a text and tell why it happened so that they can learn more from the text.

DIRECTIONS:

- I. Read the text carefully.
- 2. Make a T-chart on your answer page and label it like this example:



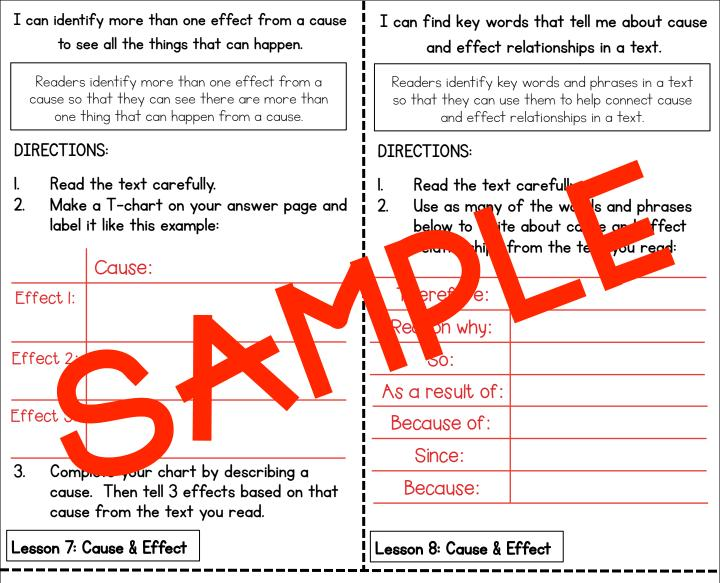
I can form opinions about cause and effect relationships in a text.

Readers form opinions about cause and effect events in a text so they can judge the choices and events from a text.

DIRECTIONS:

- Read the text carefully
 Make a 3-column charten your answer page and upel it like this xam?
 Cause: Effects: connons:
 Cause: a connons:
 - Complete your chart by writing about 3 causes, effects, and share your opinions for each one from the text you just read.

Lesson 5: Cause & Effect



Student Answer Page

Use this page to complete your literacy center activity

Name:	Date:
Title:	_ Author:
Comprehension Skill:	Lesson Nun er:
Use this space to complete step 2 from	y ur lite ac center ac vit ard.

Tracking my Work

Use this page to keep track of all the centers you have completed

My Name: _____

Comprehension Skill:	Lesson Number	Date completed	Text I Pr.d

Tracking Student Work

Use this page to keep track of all the centers students have completed

Student	Date	Comprehension Skill	Lesson # Completed	Skill Mastered?

Copyright: Out of This World Literacy (Jen Bengel)