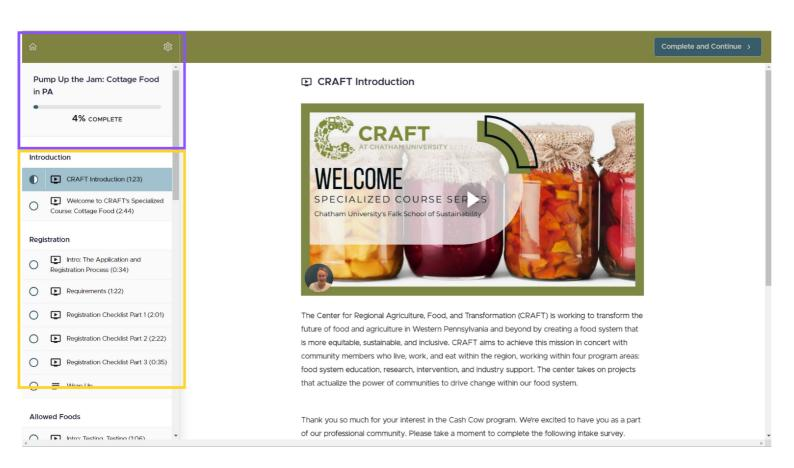


PUMP UP THE JAM!

COTTAGE FOOD IN PA

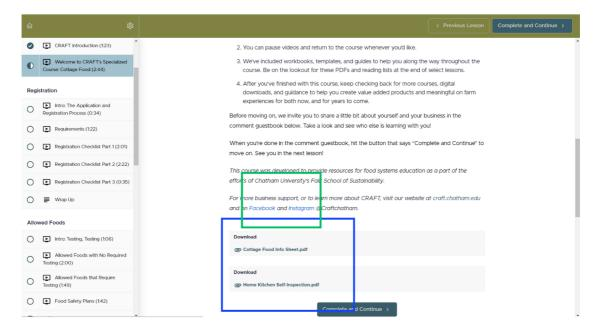
As you move through the course, you will find the course navigation panel on the left side of the screen. While it is recommended that you proceed through the lessons in order, you can use the course outline on the side to move around as needed. This section is highlighted in yellow below. In the leftmost column of this section, you can see that the white progress circles will fill in with green as you move through a particular lesson. Above this, you can see a completion bar that tracks your progress as you complete lessons, highlighted in purple.



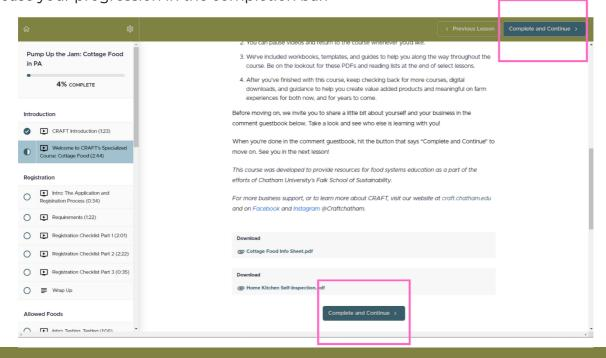
As you will see in the first lesson, most sections will begin with a video. Simply press play (click on the video) to get started.



Below most videos will be text about the video's content, tips and tricks for your own business, or helpful links and resources. In the photo below, you can see what it looks like when additional resources are added (the blue outline). These resources may be helpful PDFs, or editable Microsoft Word or Excel documents that you can save to your own device and use later. When you see a helpful link (outlined in green below), be sure to bookmark it to your computer so you don't forget it.

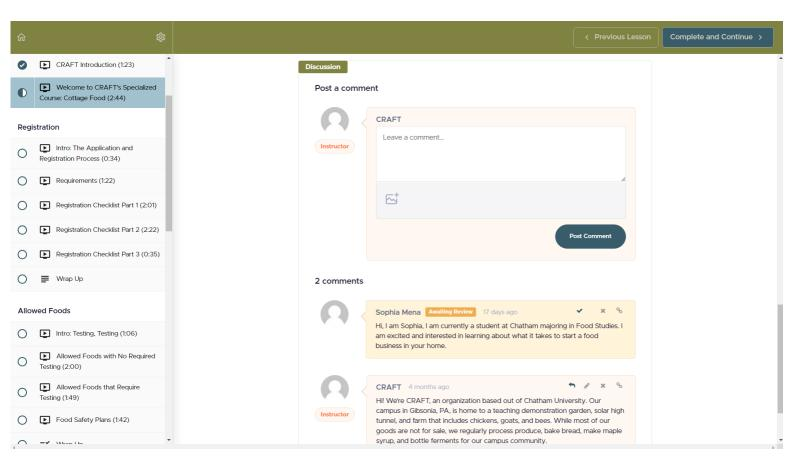


At the end of each lesson, as well as at the top of the screen, is a "Complete and Continue" button (both outlined in pink below). Hitting this will take you to the next lesson and increase your progression in the completion bar.





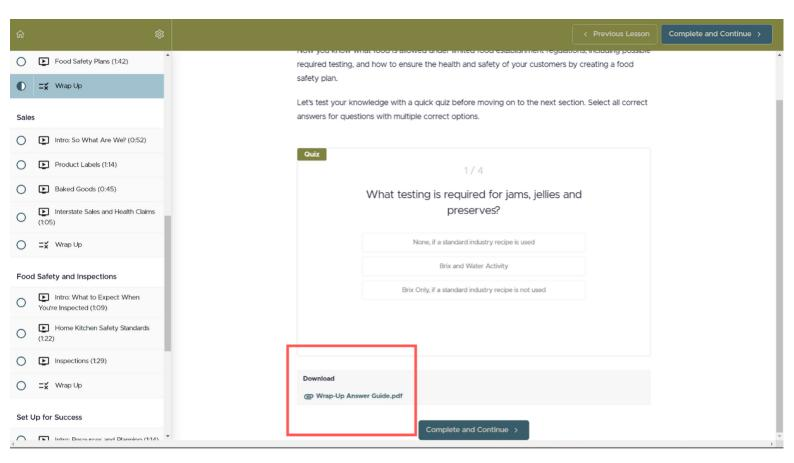
Sometimes there will be opportunities to interact with the other course learners and leave a comment. Use this chance to share about yourself and your business, as well as learn from your peers!





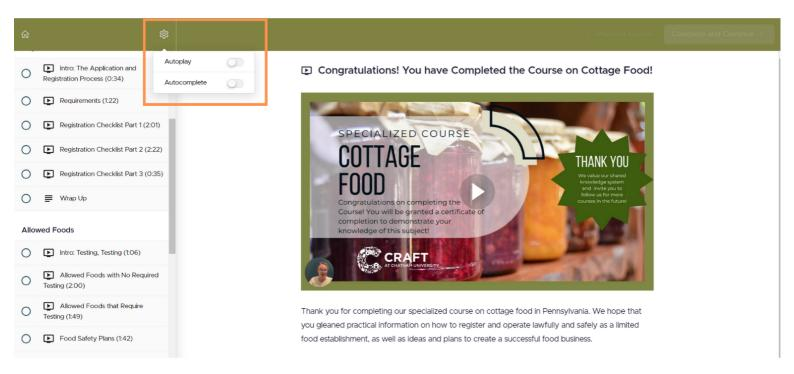
Every lesson ends with a Wrap-Up, or a fun way to review the content covered in that section. Sometimes this takes the form of a short multiple choice "quiz", as seen in the image below. Make sure to read through all of the options thoroughly and select ALL of the correct answers—some questions may have more than one correct choice!

Below these Wrap-Up "quizzes" will also be an Answer Guide (outlined below in red), which will walk you through each quiz question and why an answer was or was not correct. Be sure not to click on this link until after you have completed the quiz with a score of 90%! You have unlimited attempts to take the quiz again.





As you move through the course, you also have the option to play with your own settings. In the top left hand corner, click the gear icon (outlined below in orange) to see options for auto playing videos when you begin a new lesson, or auto completing a lesson after a video ends. See what works best for you, but make sure you do not miss any of the content after the videos!



Thank you for enrolling in the Pump Up the Jam: Cottage Foods in PA course. As you move through the course, please reach out to craft@chatham.edu with any questions or technical issues.