


PSI Services LLC 3210 E Tropicana Las Vegas, NV 89121 www.psiexams.com



TEXAS DEPARTMENT OF LICENSING AND REGULATION



CLASS A BARBER LICENSE EXAMINATION CANDIDATE INFORMATION BULLETIN

Due to social distancing requirements, Barber practical examinations will require candidates to use a mannequin for performing tasks during the administration of the examination. NO MODELS WILL BE ADMITTED until further notice.

Content Outline				
Examinations by PSI Services LLC2	Required Identification at the Examination Site 8			
Examination Payment and Scheduling2	Security Procedures 8			
Examination Fees2	Taking the Computer-Based Written Exam9			
Internet Scheduling2	Identification Screen9			
Telephone Scheduling2	Tutorial9			
Fax Registration2	Test Question Screen			
Standard Mail Registration2	Written Examination Description10			
Rescheduling an Examination5	Content Outline10			
Losing Your Examination Fee5	Reference List			
Exam Accommodations5	Written Score Reporting10			
Foreign Languages5	Practical Examination11			
Examination Site Closing for an Emergency5	Model Requirements11			
Duplicate Score Reports5	Supplies and Equipment12			
Examination Review5	Content Outline and Instructions			
Examination Site Locations5	Registration Form			
Reporting to the Examination Site8	Exam Accommodation Request Form End of Bulletin			

Please refer to our website to check for the most updated information at www.psiexams.com.

EXAMINATIONS BY PSI Services LLC

The Texas Department of Licensing and Regulation (TDLR) has contracted with PSI Services LLC (PSI) to deliver its examinations.

Once you have been approved by TDLR, you are responsible for contacting PSI to schedule an appointment to take your examination.

CONTACT INFORMATION

Your license application and documentation must be sent to:

Texas Department of Licensing and Regulation PO Box 12157 Austin, TX 78711 (512) 463-6599 www.tdlr.texas.gov

Email: examinations@tdlr.texas.gov

All questions and requests for information pertaining to the examination should be directed to PSI.

PSI Services LLC 3210 E Tropicana Las Vegas, NV 89121 (833) 333-4741 Fax (702) 932-2666 www.psiexams.com

EXAMINATION PAYMENT AND SCHEDULING PROCEDURES

Upon TDLR approval of eligibility, you will receive an email confirmation with instructions for scheduling an appointment to take the examination. (If you have not provided an email address, you will receive a postcard via U.S. Mail with this information).

You must pass the Written Examination before you will be made eligible for the Practical Examination. Once you are eligible, you can pay the fee and schedule for the Practical Examination.

EXAMINATION FEE

Written Examination only \$50
Practical Examination only \$72

NOTE: FEES ARE NOT REFUNDABLE OR TRANSFERABLE. YOUR EXAMINATION FEE WILL BE FORFEITED IF YOU DO NOT TEST WITHIN 1 YEAR OF THE DATE YOUR EXAMINATION FEE IS RECEIVED BY PSI.

INTERNET SCHEDULING

For the fastest and most convenient test scheduling process, PSI recommends that candidates schedule for their examinations using the Internet. To schedule over the Internet, candidates will need to have a valid credit card (Visa, MasterCard, American Express or Discover). Candidates schedule online by accessing PSI's website at www.psiexams.com. Internet scheduling is available 24 hours a day. To schedule over the Internet, complete the steps below. See the following page for detailed instructions.

- Log onto PSI's website and create an account. Please enter your email address and first and last name. This information must match exactly with the information TDLR has on file. Be sure to check the box next to "Check here to attempt to locate existing records for you in the system"
- 2. You will be asked to select the examination and enter the ID# that TDLR provided to you. Your record will be found, and you will now be ready to pay and schedule for the exam. Enter your zip code and a list of the testing sites closest to you will appear. Once you select the desired test site, available dates will appear. If you have problems, contact PSI at (833) 333-4741 for help.

TELEPHONE SCHEDULING

For telephone registration, you will need a valid credit card (Visa, MasterCard, American Express or Discover).

PSI registrars are available at (833) 333-4741, Monday through Friday between 6:30 am and 9:00 pm, and Saturday-Sunday between 8:00 am and 4:30 pm, Central Time, to receive your payment and schedule your appointment for the examination.

FAX REGISTRATION

If you prefer, you may fax the Examination Registration Form (found at the end of this Candidate Information Bulletin). Complete the Examination Registration Form, including your credit card number and expiration date. Fax the completed form to PSI (702) 932-2666. Registration by fax is accepted 24 hours a day. Please allow 4 business days to process before contacting PSI to schedule.

STANDARD MAIL REGISTRATION

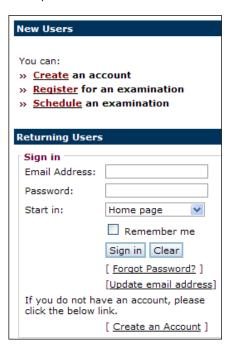
If you prefer, you may mail the Examination Registration Form (found at the end of this Candidate Information Bulletin). Mail the completed Examination Registration Form to PSI with the appropriate examination fee. Payment of fees may be made by credit card (Visa, MasterCard, American Express or Discover), money order, company check or cashier's check. Money order or check must be made payable to PSI, with your student permit number noted on it to ensure that your fees are properly assigned. CASH AND PERSONAL CHECKS ARE NOT ACCEPTED. Please allow 7 business days to process before contacting PSI to schedule.

2

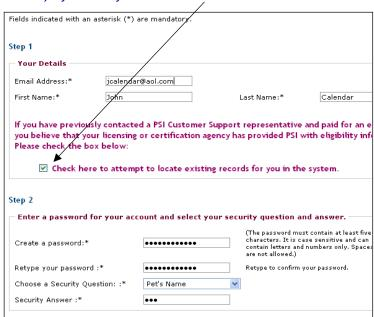


1. Go to www.psiexams.com and select "Create an Account".

If you have already created an account, type in your email address and password.



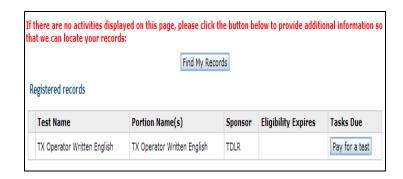
- 2. **VERY IMPORTANT STEP.** You must put in your email address and the spelling of your name **EXACTLY** as it was submitted to TDLR.
- 3. Be sure to **check the box** "Check here to attempt to locate existing records for you in the system" and select Submit.



 Select the organization, state, account, and classification (as seen below). Enter your Student Permit # (in the TDLR_ID_Number field).

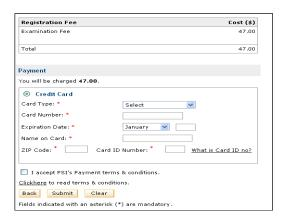


5. The system will find your imported record. You are now ready to pay and schedule for the examination. Select "Pay for a test."

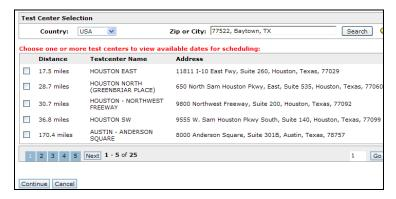




6. Type in your credit card information and select Submit.



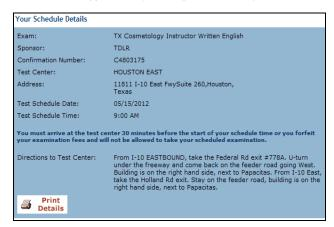
7. Enter your zip code or the city where you live and select *Search*. You will get a list of the testing sites closest to you. Select the desired *Test center* and select *Continue*.



8. You will now see the availability. Click on the date and time of your choice and select Schedule.



9. A confirmation will appear that you can print out, and you will receive an email confirmation.





WWW.PSIEXAMS.COM

4

RESCHEDULING AN EXAMINATION APPOINTMENT

You may cancel and reschedule an examination appointment without forfeiting your fee if your cancellation notice is received 2 days before the scheduled examination date. For example, for a Monday appointment, the cancellation notice would need to be received on the previous Saturday. Please use the PSI Website or call PSI at (833) 333-4741.

Note: A voicemail or email message is not an acceptable form of cancellation. Please use the PSI Website or call PSI to speak directly to a Customer Service Representative.

LOSING YOUR EXAMINATION FEE

Your registration will be invalid, you will not be able to take the examination as scheduled, and you will forfeit your examination fee, if you:

- Do not reschedule your appointment at least 2 days before the scheduled examination date.
- Do not appear for your examination appointment.
- Arrive after the examination start time.
- Do not present proper identification when you arrive for the examination.
- Are not dressed appropriately for the Practical Examination.

EXAM ACCOMMODATIONS

All examination centers are equipped to provide access in accordance with the Americans with Disabilities Act (ADA) of 1990, and examination accommodation will be made in meeting a candidate's needs. Applicants with disabilities or those who would otherwise have difficulty taking the examination must fill out the form at the end of this Candidate Information Bulletin and fax to PSI (702) 932-2666. This form also includes out-ofstate testing requests.

FOREIGN LANGUAGES

Examinations are administered in English. However, some examinations are available in Spanish or Vietnamese for no additional cost. To take one of these examinations you must indicate your language preference when you schedule your examination.

For languages other than English, Spanish or Vietnamese you may request to have the examination translated by contacting PSI and paying an additional cost for each translation. You will be advised of the cost once PSI receives the quote for the translation. This fee will be paid by the candidate. Please fill out the form at the end of this Candidate Information Bulletin.

Candidates may also bring a bound Word-to-Word translation dictionary. The dictionary cannot contain pictures or definitions. Candidates are not permitted to bring in any papers (loose or attached) with dictionary. Highlighting, underlining, indexing or marking in the dictionary prior to or during the examination is prohibited. Any candidate caught writing, highlighting, underlining, and or indexing in the dictionary during the examination will be subject forfeiting their dictionary, termination of examination and reporting the incident to the Department of Licensing and Regulation.

EXAMINATION SITE CLOSING FOR AN EMERGENCY

If severe weather or an emergency forces the closure of an examination site on a scheduled examination date, your examination will be rescheduled. PSI personnel will attempt to contact you in this situation. However, you may check the status of your examination schedule by calling (833) 333-4741. Every effort will be made to reschedule your examination at a convenient time as soon as possible.

DUPLICATE SCORE REPORTS

You may request a duplicate score report after your examination by emailing scorereport@psionline.com or by calling 833-333-4741.

EXAMINATION REVIEW

PSI, in cooperation with TDLR, will be regularly evaluating the examinations being administered to ensure that the examinations accurately measure competency in the required knowledge areas. While taking the examination, examinees will have the opportunity to provide comments on any questions, by using the comment key on the keyboard.

These comments will be analyzed by PSI examination development staff. Although PSI does not respond to individuals regarding these comments, all substantive comments are reviewed. If a discrepancy is found during the comment review, PSI and the department may re-evaluate candidate results and adjust them accordingly. This is the only review of the written examination available to candidates. There is NO review of the Practical examination.

EXAMINATION SITE LOCATIONS

It is your responsibility to verify that you are going to the correct site.

Abilene (WRITTEN EXAMINATION ONLY)

Commerce Plaza 1290 S. Willis, Suite 109 Abilene, TX 79605 From Highway 277, exit on South 14th Street going East. Turn left on S. Willis.

Amarillo (WRITTEN AND PRACTICAL EXAMINATIONS)

4312 Teckla, Suite 500

Amarillo, TX 79109

Exit off I-40 to Western and go South one street passed the 7th traffic light to Ridgecrest and turn right. Stay on Ridgecrest until you come to the red brick office complex on the left side corner of Ridgecrest and Teckla. 4312 is the 3rd building facing Teckla. Ste 500 is the end suite on the North side of the building.

From Canyon, take Bell St exit and go North to traffic light at 45th St and turn right. Turn left at the 2nd traffic light to Teckla.

5



Arlington (WRITTEN EXAMINATION ONLY)

Centerpoint IV

2401 E. Randol Mill Road, Suite 160

Arlington, TX 76011

From TX-360 S - Take the TX-180 exit towards Division St. Merge onto N Watson Rd. Take a slight left towards S. Watson Rd. Use the middle lane to turn left onto E Randol Mill Rd. The Centerpoint IV building will be on your right.

From I-30 E - Take exit 28 toward Baird farm Road/Ballpark Way/Legends Way. Merge onto E Copeland Rd. Take a slight right onto TX-360 Frontage Rd/N Watson Rd. Turn Right onto East Randol Mill Rd. The Centerpoint IV building will be on your right.

Austin (WRITTEN EXAMINATION ONLY)

LaCosta Corporate Park 6448 Hwy 290 East, Suite F111

Austin, TX 78723

If Southbound on IH 35, exit at 238A and take the right offramp following West 2222 (238-A). Stay on the I-35 service road to the second light. Take a left at the traffic light at Hwy. 290 E. and stay on the Hwy. 290 E. service road. Take a left at the traffic light onto Cameron Road, go through the light and the examination site is in the business park on the left, Ste. F-111.

If Northbound on IH 35 exit at Hwy 2222 and stay on the I-35 service road to the light at Hwy. 290 E. Take a right at the traffic light onto the 290 E. service road. Take a left at the first traffic light onto Cameron Road. Go through the light and the examination site is in the business park on the left, Ste. F-111.

PSI is located in NORTH Austin at the North-West corner of Cameron Road and the West bound access road to Hwy 290 E. La Costa Business Park, Ste F-111.

Austin (WRITTEN AND PRACTICAL EXAMINATIONS)

8000 Anderson Square, Ste 301B

Austin, Texas 78757

If Northbound on Hwy 183 -take the Peyton Gin/Ohlen Road exit and stay in the left-hand lane so you can turn left onto Anderson Square. Turn right into 8000 Anderson Square and immediately turn left, then right at the first chance. 301B is the end building on your right.

If Southbound on Hwy 183- take the Peyton Gin/Ohlen Road exit and turn right onto Anderson Square. Turn right into 8000 Anderson Square and immediately turn left then right at the first chance. 301B is the end building on your right.

Corpus Christi (WRITTEN EXAMINATION ONLY)

2820 S Padre Island Dr, Suite 105

Corpus Christi, TX 78415

From So. Padre Island Drive East, exit at Kostoryz. Loop back under the Kostoryz light, travel west on the access road to the 2820 building. The examination site is located between Kostoryz and Ayers at the 2820 Building on the North site of the SPID access road.

Dallas (WRITTEN EXAMINATION ONLY)

One Empire

1140 Empire Central Dr, Suite 610

Dallas, TX 75247

From I-35E South (Stemmons Fwy), exit Empire Central (#434A). Turn right on Empire Central Dr.

From I-35E North towards Denton exit at Empire Central and turn left on Empire Central Dr.

Dallas (WRITTEN AND PRACTICAL EXAMINATIONS)

300 N Coit, Suite 172 Richardson, TX 75080

From 75 South, take the Belt Line Road exit and turn right on Belt Line Road. Stay on Belt Line Road until you reach Coit. Turn right onto N Coit. The building is on the right-hand side. If you are coming in from LBJ (1635) and going north on 75, you will turn left onto Belt Line and turn right onto Coit.

El Paso (WRITTEN EXAMINATION ONLY)

The Atrium

1155 Westmoreland, Suite 110

El Paso, TX 79925

From I-10 W, take the Airways exit North. Turn right at the first light (Viscount). Turn right on Westmoreland Dr.

El Paso (PRACTICAL EXAMINATION ONLY)

4171 N. Mesa

Bldg. A, Suite 104A

El Paso, TX 79902

From I-10E/US-180E toward downtown, take the Executive Center Blvd Exit (Exit 16). Turn left onto Executive Center Blvd. Take Executive Center Blvd to Mesa St. Turn right onto Mesa St.

From I10-W, take the Executive Center Blvd Exit (Exit 16). Take Executive Center Blvd to Mesa St. Turn right onto Mesa St.

Fort Worth (WRITTEN EXAMINATION ONLY)

6801 McCart Avenue, Suite B-1

Fort Worth, TX 76133

From I-20 take the McCart Ave exit #435. Go South on McCart Ave passing Altamesa Blvd. You will turn left at the next light which would be Southpark Lane. To the right, you may enter the 1st immediate parking entrance or the 2nd parking entrance on your right at 6801 McCart Ave Professional Building. Our office suite is B1 which is located on the Northside of the building facing Southpark Lane.

Harlingen (WRITTEN EXAMINATION ONLY)

Executive Central

722 Morgan Blvd, Suite C

Harlingen, TX 78550

From Expressway 83, exit on Ed Carey Drive. Go North on Ed Carey Drive. At intersection of Ed Carey Drive and 77 Sunshine Strip, turn left onto 77 Sunshine Strip. Stay on 77 until it joins Morgan Blvd (Morgan Blvd is also road #507). Turn right on Morgan Blvd.

Houston North (Greenbriar Place) (WRITTEN EXAMINATION ONLY)

Greenbriar Place

650 North Sam Houston Pkwy E, Suite 535

Houston, TX 77060

From the Beltway 8 going West, exit Imperial Valley Drive. Uturn under the belt. Go East on the Service Road (N Sam Houston Pkwy E). The site is just before the Hardy Toll Road Exit.

From I-610, take 45-North toward Dallas, exit Beltway 8 - East. Go East on the Service Road of Beltway 8 (N Sam Houston Pkwy E).

6



Houston (East) (WRITTEN EXAMINATION ONLY)

Atrium Building

11811 I-10 East Freeway, Suite 260

Houston, TX 77029

From I-10 East, take the Federal Rd exit #778A. U-turn under the freeway and come back on the feeder road going West. Building is on the right side, next to Pappasitos Cantina. From I-10 West, take the Holland Rd exit. Stay on the feeder road, building is on the right side, next to Pappasitos Cantina.

Houston (Southwest) (WRITTEN EXAMINATION ONLY)

One West Belt

9555 W. Sam Houston Pkwy South, Suite 140

Houston, TX 77099

The street address is on the marquee in front of the building (9555 West Sam Houston Parkway South). On a smaller sign, sitting down in the grass next to the entry on Bissonnet, is the notation, "One West Belt". The Sam Houston Pkwy is also known as Beltway 8.

From US 59, heading South: Take the Bissonnet exit and turn right onto Bissonnet. Go about one mile - the building is on the right just before you reach the West Sam Houston Pkwy. You can turn right from Bissonnet into the parking lot, or, if you come to the Beltway, turn right onto the feeder road and then an immediate right into the parking lot.

From US 59, heading North: Take the Bissonnet exit and turn left (under the freeway) onto Bissonnet. Go about one mile - the building is on the right just before you reach the West Sam Houston Pkwy. You can turn right from Bissonnet into the parking lot, or, if you come to the Beltway, turn right onto the feeder road and then an immediate right into the parking lot.

From the West Sam Houston Pkwy South (also known as Beltway 8), heading South: Take the Bissonnet exit and turn left (under the freeway) onto Bissonnet. Turn left into the parking lot of the first building on the left.

Houston (Northwest) (WRITTEN AND PRACTICAL EXAMINATIONS)

9800 Northwest Freeway

Suite 200

Houston, TX 77092

From Hwy 290 driving southeast, merge onto Loop 610 North. Exit at T.C.

Jester and then U-turn under Loop 610. Stay on the feeder road, Sheraton Hotel is on the right as the road curves right. Turn into the parking lot immediately after the Sheraton Hotel and before the office building. Site is on the 2nd floor. Driving north on Loop 610 West exit at T.C. Jester and then U-turn under Loop 610. Stay on the feeder road, Sheraton Hotel is on the right as the road curves right. Turn into the parking lot immediately after the Sheraton Hotel and before the office building. Site is on the 2nd floor.

Driving west on Loop 610 North, exit at T.C. Jester and then U-turn under Loop 610. Stay on the feeder road, Sheraton Hotel is on the right as the road curves right. Turn into the parking lot immediately after the Sheraton Hotel and before the office building. Site is on the 2nd floor.

Lubbock (WRITTEN EXAMINATION ONLY)

The Center

4413 82nd St., Suite 210

Lubbock, TX 79424

From S Loop 289, take the Quaker Ave exit and go South. Turn right on $82^{\rm nd}$ St.

McAllen (WRITTEN AND PRACTICAL EXAMINATIONS)

7000 N. 10th Street Suite C-4

McAllen, TX 78504

From S Expressway 281/S US-281, turn right onto E Trenton Rd. Turn left onto N 10th St/TX-336. The test site is on the left.

Midland (WRITTEN AND PRACTICAL EXAMINATIONS)

Westwood Village Shopping Center

4200 West Illinois Avenue, Suite 200

Midland, TX 79703

From I-20, take Midkiff Road exit. Go North on Midkiff Road. Take a left on Illinois Ave. Go .8 miles and turn right into Chinese Kitchen's parking lot at 4200 W Illinois. Suite is at the end of the left Strip.

From Business 20 (Old Hwy 80) going West, follow Front Street until Wall St Traffic light. Go 2 blocks and turn right on Midkiff. Turn left on Illinois. Go .8 miles and turn right into Chinese Kitchen's parking lot at 4200 W Illinois. Suite is at the end of the left Strip.

From North Hwy 349, Look for Loop 250 West (just before overpass). Turn right at Loop and go 2 miles to Exit Midkiff. Turn left at traffic light. Turn right at Illinois traffic signal. Turn right onto Chinese Kitchen's parking Lot at 4200 W Illinois. Suite is at the end of the left Strip.

San Antonio (WRITTEN EXAMINATION ONLY)

One Park Ten

6800 Park Ten Blvd, Suite 174-W

San Antonio, TX 78213

From Loop 410 West (near Crossroads Mall), take IH 10 East. Exit on Vance Jackson. Use the turnaround to get on the IH10West access road. Stay on the access road until the One Park Ten building.

From IH 10 West, exit on Vance Jackson. Stay on the access road.

The building is off IH10/US87 approximately one mile inside Loop 410. The One Park Ten building is on the right, immediately after Park Ten Blvd. Suite 174-W is located on the first floor to the right of the main entrance.

San Antonio (WRITTEN AND PRACTICAL EXAMINATIONS)

9502 Computer Drive, Ste 105

San Antonio, TX 78229

From I-10 West, take exit 561 for Wurzbach and Medical Drive. Stay on the access road passed Medical Drive, then turn left on Wurzbach (going under the freeway). Proceed one block on Wurzbach, then turn left on Bluemel. Proceed one block on Bluemel, turn left on Computer Drive, then turn right into the parking lot for the Neuromuscular Institute of Texas at 9502 Computer Drive. PSI is in suite 105.

From I-10 East, take the Wurzbach exit and turn right on Wurzbach (going under the freeway), then follow the directions above.

Tyler (WRITTEN EXAMINATION ONLY)

3800 Paluxy Dr, Suite 310

Tyler, TX 75703

From 1-20, turn south on Hwy 69 and go to Loop 323. Turn right on 323 and follow 323 to the intersection of Paluxy Dr. Turn right on Paluxy Drive. The Paluxy Square Complex will be immediately on the left. Go to Building 3 which is in the back.

7



Waco (WRITTEN EXAMINATION ONLY)

345 Owen Lane, Suite 124

Waco, TX 76710

From TX-6, take the Waco Drive exit, loop under the bridge where you will be on Sanger Ave, turn right on Owen Ln. The examination site is behind the Richland Mall and directly across the street from the City of Waco water tower. If you are coming in on the South Hwy 6, take the South Loop 340, then take Sanger Ave Exit.

You may also test at a PSI site outside of Texas. Please call (833) 333-4741 for more information.

Shreveport, LA Oklahoma City, OK Baton Rouge, LA Tulsa, OK McAlester, OK Woodward, OK

REPORTING TO THE EXAMINATION SITE

On the day of the examination, you should arrive 30 minutes prior to your scheduled appointment time. This allows time for sign-in and identification verification and provides time to familiarize yourself with the examination process. NO conversing or any other form of communication among candidates and/or models is permitted once you enter the examination area. You are required to appear for the Practical Examination in a sleeved smock/lab coat. You must wear closed-toe shoes. If you arrive late or do not appear in the appropriate attire, you will NOT be admitted to the examination site and you will forfeit your examination registration fee.

REQUIRED IDENTIFICATION AT EXAMINATION SITE

You must provide 1 form of identification (ID). The identification must be a VALID form of government-issued ID, such as a driver's license*, state ID, or passport book**. The identification must contain the following biographical information:

- (1) printed name
- (2) photograph
- (3) signature
- (4) date of birth
- (5) expiration date

*Temporary licenses or IDs will be accepted <u>only if</u> accompanied by either the expired/invalid license or another form of photo ID.

**Passport cards do not contain all required information and are not acceptable.

<u>Current</u> public high school IDs are also VALID when accompanied by a photocopy of the TDLR student permit. <u>If you have graduated from high school, your ID is only valid until August 31 of that year.</u>

<u>Current</u> community college and junior college IDs are also VALID government-issued IDs and require only your printed name, photograph and date of birth.

Identification provided must match <u>all</u> information provided by TDLR to PSI upon eligibility. A digital copy of your ID documentation will be taken upon check in, and stored with your personal data.

If you cannot provide the required identification, you must call (833) 333-4741 at least 3 weeks prior to your scheduled appointment to arrange a way to meet this security requirement. Failure to provide the required identification at the time of the examination without notifying PSI is considered a missed appointment, and you will not be able to take the examination and will forfeit your examination fee.

SECURITY PROCEDURES

The following security procedures will apply during the examination:

- Candidates may take only approved items into the examination room.
- All personal belongings of candidates, except for closefitting jackets or sweatshirts, should be placed in the secure storage provided at each site prior to entering the examination room. Personal belongings include, but are not limited to, the following items:
 - Electronic devices of any type, including cellular / mobile phones, recording devices, electronic watches, cameras, pagers, laptop computers, tablet computers (e.g., iPads), music players (e.g., iPods), smart watches, radios, or electronic games.
 - Bulky or loose clothing or coats that could be used to conceal recording devices or notes, including coats, shawls, hooded clothing, heavy jackets, or overcoats.
 - Hats or headgear not worn for religious reasons or as religious apparel, including hats, baseball caps, or visors.
 - Other personal items, including purses, notebooks, reference or reading material, briefcases, backpacks, wallets, pens, pencils, other writing devices, food, drinks, and good luck items.
- Person(s) accompanying an examination candidate may not wait in the examination center, inside the building or on the building's property. This applies to guests of any nature, including drivers, children, friends, family, colleagues or instructors.
- No smoking, eating, or drinking is allowed in the examination center.
- During the check in process, all candidates will be asked if they possess any prohibited items. Candidates may also be asked to empty their pockets and turn them out for the proctor to ensure they are empty. The proctor may also ask candidates to lift the ends of their sleeves and the bottoms of their pant legs to ensure that notes or recording devices are not being hidden there.
- Proctors will also carefully inspect eyeglass frames, tie tacks, or any other apparel that could be used to harbor a recording device. Proctors will ask to inspect any such items in candidates' pockets.
- If prohibited items are found during check-in, candidates shall put them in the provided secure storage or return these items to their vehicle. PSI will not be responsible for the security of any personal belongings or prohibited items.
- Any candidate possessing prohibited items in the examination room shall immediately have his or her test results invalidated, and PSI shall notify the examination sponsor of the occurrence.

8



- Any candidate seen giving or receiving assistance on an examination, found with unauthorized materials, or who violates any security regulations will be asked to surrender all examination materials and to leave the examination center. All such instances will be reported to the examination sponsor.
- Copying or communicating examination content is violation of a candidate's contract with PSI, and federal and state law. Either may result in the disqualification of examination results and may lead to legal action.
- Once candidates have been seated and the examination begins, they may leave the examination room only to use the restroom, and only after obtaining permission from the proctor. Candidate will not receive extra time to complete the examination.

TAKING THE COMPUTER-BASED WRITTEN EXAM

The examination will be administered via computer. You will be using a mouse and computer keyboard.

IDENTIFICATION SCREEN

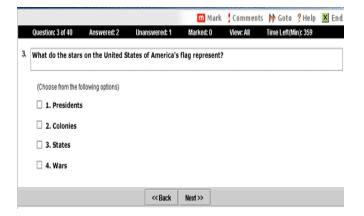
You will be directed to a semiprivate testing station to take the examination. When you are seated at the testing station, you will be prompted to confirm your name, identification number, and the examination for which you are registered.

TUTORIAL

Before you start your examination, an introductory tutorial is provided on the computer screen. The time you spend on this tutorial, up to 15 minutes, DOES NOT count as part of your examination time. Sample questions are included following the tutorial so that you may practice answering questions and reviewing your answers.

TEST QUESTION SCREEN

The "function bar" at the top of the sample question provides mouse-click access to the features available while taking the examination.



One question appears on the screen at a time. During the examination, minutes remaining will be displayed at the top of the screen and updated as you record your answers.

IMPORTANT: After you have entered your responses, you will later be able to return to any question(s) and change your response, provided the examination time has not run out or you have not ended your examination.



WRITTEN EXAMINATION DESCRIPTION

The examination content outline has been prepared and is periodically updated by committees of professionals who are subject matter experts in practice, instruction, and regulatory issues. The examination content outline identifies areas of importance to licensees for them to perform their duties to the public in a competent and legally responsible manner.

Use the outline as a guide for pre-examination review of reference material. The outline lists the topics that are on the examination and the number of questions for each topic. Do not schedule your examination until you are familiar with the topics on the outline.

Texas Class A Barber Examination

85 Scored Items - 90 Minutes - 70% Correct to Pass

8 Non-Scored Items - 10 Minutes

CONTENT OUTLINE

Topic	# of Items	Percent
Licensing and Regulation	7	8.0%
Meeting Licensure Requirements		
Responsibilities of the Licensee		
Health and Safety		
Sanitation, Disinfection, Sterilization, and Safety	25	29.5%
Cleaning and Disinfecting of Implements, Equipment, and Work Environment		
Sanitary and Safety Procedures		
Pathogens and Bacteria		
Hair, Skin, and Scalp Disorders		
Exposure Incidents		
Hair and Scalp Care	4	4.5%
Chemical Processing and Procedures		
Product Knowledge		
Hair and Scalp Physiology		
Haircutting and Hairstyling	12	14.0%
Consultation and Analysis		
Cutting Hair		
Styling Hair		
Haircoloring	8	10.0%
Consultation and Analysis		
Haircoloring Procedures		
Haircoloring Products		
Chemical Texture Services	10	12.0%
Consultation and Analysis		

Permanent Waving		
Relaxing		
Chemical Texture Products		
Nail and Skin Care	4	4.5%
Nail and Skin Physiology		
Manicure/Pedicure		
Facial Treatments		
Shaving	15	17.5%
Preparation		
Shaving Areas		
Techniques		
Client Protection		
Razor Safety		

REFERENCE LIST

This examination is CLOSED BOOK.

The reference materials listed below were used to prepare the questions for this examination.

- Milady's Standard Professional Barbering, 6th Edition, 2017, www.milady.cengage.com.
- Texas Administrative Code: Title 16, Part 4, Chapter 82, www.tdlr.texas.gov
- Texas Occupations Code, Title 9: Chapters 1601 and 1603, www.tdlr.texas.gov
- Pivot Point Fundamentals: Barbering, (101B 113B); ©2018
 Pivot Point International, Inc. 1st Edition, 1st Printing,
 March 2018 ISBN 978-1-940593-96-8 Pivot Point
 International, Inc. www.pivot-point.com Contact: info@pivot-point.com or 800-886-4247

WRITTEN SCORE REPORTING

Your score will be given to you immediately following completion of the examination. The following summary describes the score reporting process:

- On screen your results will appear immediately on the computer screen. This will happen automatically at the end of the time allowed for the examination; if you are using review features, you will be able to obtain your score immediately when you indicate that you have finished and would like to see your results.
 - If you pass, you will immediately receive a successful notification.
 - If you <u>do not pass</u>, you will immediately receive an unsuccessful notification on the screen along with a diagnostic report indicating your strengths and weaknesses.
- On paper an official score report will be printed at the examination site.

(psi)

NON-SCORED QUESTIONS

Your examination contains non-scored questions. The use of such questions is an essential step in developing accurate future examinations. These questions will NOT be scored and time to answer them has been added to the time allowed.

PRACTICAL EXAMINATION

For practical examination questions or concerns, please email barber@psionline.com.

Read the following instructions carefully so that you will be properly prepared for the examination.

- NO conversing or any other form of communication among candidates and/or models is permitted once you enter the examination area.
- You must use a model for the manicure service, shaving service, blood exposure incident and facial service.
- You may use a model OR a mannequin for the haircutting service. If you choose to use a mannequin, you will need to bring two mannequins.
- You must use a mannequin for the blow dry and thermal service, chemical application preparation, single process hair color, and permanent waving service.
- Model's skin must appear clean and be free of skin disease.
- Your model must be present when you check in.
- A proctor will be monitoring the time during the examination. Candidates will not receive points for any activities not completed within the allotted time limits.
- During the Practical Examination, you must follow all appropriate rules for patron protection that will ensure the health, safety, and welfare of the public.
- You may not observe other candidates during the examination.
- Aerosol products are NOT permitted for use during the examination.
- All tasks listed in this bulletin must be performed in order listed or candidates will NOT receive points for the tasks.
- The time allotted for each service includes time for setup and cleanup.
- It is important for you to have all needed supplies and equipment when you arrive for the examination. You will NOT be permitted to leave the examination area once you arrive and are signed in.
- All supplies must be clean, sanitary, unstained. Products must be labeled in ENGLISH (manufacturer labels are acceptable).
- Candidates MUST raise their hand at the end of each section indicating completion.
- No markings or colorings around the model/mannequin's hair, scalp, or hairline are permitted. Candidates bringing in models or mannequins with these markings may not receive points for the sections of the examination requiring use of these models/mannequins.
- Cheat sheets and written notes (e.g., written task lines on containers, items that are numbered and/or bags with a written supply list or written instructions) are NOT to be used during the practical examination. To do so will result in loss of points for all Procedure Criteria throughout the examination. Identifying bag for service is allowed.
- You must wear closed toe shoes.
- Items left behind will be discarded.
- Cell phones are NOT allowed in the practical examination room.

IMPORTANT NOTICE

A PSI practical examination rater (examiner) may not evaluate the practical examination of a candidate who is the rater's current student, current employee, employer or co-worker, or is related to the rater by family, personal or financial interest or other relationship. If you feel the rater that is assigned to you falls into one or more of these categories, you must notify the rater immediately. If it is found that a rater has evaluated a candidate and violated this policy, the candidate's examination results may be voided.

The raters are responsible for observing and rating your skills performance and are not allowed to converse with candidates except to provide a general salutation and therefore are NOT permitted to instruct or discuss examination results in any way. Please direct all questions and/or concerns to PSI Customer Service.

MODEL REQUIREMENTS

ONLY ONE MODEL IS PERMITTED DURING THE SERVICES.

A model is required for the manicure, hair cutting, shaving, and facial services. Model requirements are listed below:

- Must be at least 16 years of age; a model under the age of 18 must have signed parental consent;
- Must be willing to have candidate perform procedures on them;
- Must present a current, government-issued photo identification with date of birth, such as a driver's license, at the examination site:
- Must not assist the candidate in any way or speak to the candidate during the examination;
- Model's skin must appear clean and be free of skin disease:
- Must sign Model Affidavit form upon arrival at the examination site;
- Must leave the examination facility once participation is completed.

11



SUPPLIES AND EQUIPMENT

Candidates are responsible for bringing all necessary supplies/equipment needed to perform all services. Review the practical examination content outline (shown below) to ensure you bring all supplies/equipment you need to perform these services.

ITEMS THAT ARE NOT TO BE LABELED

Any of the items listed below are NOT TO BE LABELED. Doing so may result in loss of points.

- Abrasives/nail files and buffers
- Blow dryer
- Bowl for water (optional)
- Clips
- Combs
- Cotton/cotton pads/facial tissues
- · Cuticle pusher
- Disposable applicators
- Disposable blade straight razor (with blade)
- Electric curling iron
- Gloves
- Drape(s)
- End papers
- · Finger bowl
- Hairbrush
- · Haircutting clippers
- · Haircutting shears
- Head draping
- Manneguin stand or tripod
- Mannequin head (if using a mannequin for the haircut, you will need two.)
- Mannequin hand/finger (prepped with tips to represent the natural nail)
- Neck strips
- Paper towels
- Permanent wave rods
- Protective cotton
- Tint brush, bowl or bottle
- Towels

ITEMS THAT MUST BE LABELED IN ENGLISH ONLY

The items listed below MUST BE LABELED (numbering of any kind is NOT allowed; manufacturer labels are acceptable). Failure to properly label items may result in loss of points.

- 30x30 kit labeled as "Pre-sanitized, Clean or Disinfected"
- Astringent, freshener, or toner
- Blood exposure kit/ first aid kit
- Cleansing product
- Cuticle remover
- EPA approved disinfectant or simulated product
- Hand sanitizer
- Massage product
- Protective cream
- Non-aerosol Shaving cream
- Simulated product for chemical services (e.g. gel, cholesterol)
- Simulated product for permanent wave service (e.g., water)
- Spray bottle with water
- Trash bag(s)

ITEMS SUPPLIED BY EXAMINATION VENDOR

- Brooms and dust pans
- Covered trash cans
- Mounted wall clock
- Workstations/ manicure table with chairs



CONTENT OUTLINE

- The entire examination will be 3 hours and 29 minutes in length.
- Total number of points is 163.
- The passing score for the entire Practical examination is 70% (This is 115 points out of 163).

The following information will be used by examiners to grade your performance during the Practical Examination:

All procedure criteria MUST be performed in the order listed for candidate to receive points for the tasks. DO NOT begin any procedures until the instructions for each section of the examination are read and you have been instructed to begin. It is NOT necessary to perform additional or altered steps/tasks not listed below. Items NOT listed below are NOT rated during the examination. Candidates MUST step back and raise hand at the end of each section to indicate they are finished.

CANDIDATE BEGINNING GENERAL INSTRUCTIONS:

(To be read after all candidates have been checked in and the Rater and candidates are ready to begin).

Welcome to PSI Congratulations on passing your written examination. The proctor for this session will read the instructions, keep time for each section and can only answer general questions that do not direct or instruct you in any way concerning this examination. The raters are responsible for observing and rating your skills performance and are not allowed to converse with candidates except to provide a general salutation. Once the examination begins, you may place all your supplies in your assigned work station. You may not observe the work of other candidates. Please do not speak to or assist other candidates during the examination. While you may use the restroom during the examination please keep in mind that the time will continue to elapse and any instructions you miss will not be repeated. Only one candidate at a time may leave so please return as quickly as possible.

Does anyone have any questions about the instructions I have just read to you?

The first section is <u>Pre-Examination Set Up and Disinfection</u>. You have 10 minutes to unpack your general supplies and prepare your work area. You will be informed when you have 5 minutes remaining.

You may begin.

Pre-Examination Set Up and Disinfection - Time Allowed: 10 minutes Safety Criteria (1 point each):

- 1. Disinfect work surfaces
- 2. Properly dispose of waste material
- 3. Kit remains sanitary
- 4. Avoid cross contamination

Candidates you have 5 minutes remaining.

Candidates, please stop working.

All scoring has been completed for this section. We will now proceed to the next section of the examination.

The next section is <u>Manicure Service</u>. Please complete a manicure on five nails. You have 22 minutes to complete this section. You will be informed when you have 11 minutes remaining.

You may begin.

Manicure - Time Allowed: 22 minutes

ALL TASK LINES ASSOCIATED WITH THIS SECTION MUST BE PERFORMED ON A MODEL TO RECEIVE PROCEDURE AND SAFETY CRITERIA POINTS.

Procedure Criteria (1 point each):

- 1. Set up manicure table
- 2. Sanitize/clean hands
- 3. Shape the nails
- 4. Soften cuticles
- 5. Clean nails
- 6. Dry hand
- 7. Apply cuticle remover
- 8. Push back cuticles
- 9. Clean under free edge
- 10. Finish nails



Safety Criteria (1 point each):

- 1. Properly dispose of waste material
- 2. Ensure workstation/area remains sanitary
- 3. Replace contaminated items
- 4. Ensure containers remain closed when not in use
- 5. Kit remains sanitary
- 6. Avoid cross contamination

Candidates you have 11 minutes remaining.

Candidates, please stop working.

All scoring has been completed for this section. We will now proceed to the next section of the examination.

The next section is <u>Professional Shave Service</u>. Once model is prepared and second lather has been applied, please wait to be instructed by the Rater to demonstrate the use of the freehand, backhand and reverse freehand strokes. When all demonstrations have been completed, Candidates will be instructed to complete the shave. This section is untimed.

You may begin.

Professional Shave - Time Allowed: 42 minutes

ALL TASK LINES ASSOCIATED WITH THIS SECTION MUST BE PERFORMED ON A MODEL TO RECEIVE PROCEDURE AND SAFETY CRITERIA POINTS.

Procedure Criteria (3 points each):

- 1. Sanitize/clean hands
- 2. Prepare the client for shave service
- 3. Prepare the client's face for shave
- 4. Remove lather
- 5. Re-lather the face

Begin the Shave

- 6. Demonstrate use of freehand stroke in appropriate areas
- 7. Demonstrate use of backhand stroke in appropriate areas
- 8. Demonstrate use of reverse freehand stroke in appropriate areas

Complete the Shave

9. Remove all traces of lather

Safety Criteria (1 point each):

- 1. Properly dispose of waste material
- 2. Ensure workstation/area remains sanitary
- 3. Ensure draping is maintained throughout service
- 4. Replace contaminated items
- 5. Ensure containers remain closed when not in use
- 6. Kit remains sanitary
- 7. Avoid cross contamination

Candidates you have 21 minutes remaining.

Candidates, please stop working.

All scoring has been completed for this section. We will now proceed to the next section of the examination.

The next section is <u>Blood Exposure Incident Service</u>. Please perform procedures for a Blood Exposure Incident. You have 12 minutes to complete this section. You will be informed when you have 6 minutes remaining

You may begin.

Blood Exposure Incident- Time Allowed: 12 minutes

ALL TASK LINES ASSOCIATED WITH THIS SECTION MUST BE PERFORMED ON A MODEL TO RECEIVE PROCEDURE AND SAFETY CRITERIA POINTS.

Procedure Criteria (1 point each):

- 1. Wear gloves
- 2. Apply pressure to simulated cut
- 3. Cleanse simulated cut
- 4. Bandage simulated cut
- 5. Properly dispose of used materials



6. Sanitize/clean hands

Safety Criteria (1 point each):

- 1. Properly dispose of waste material
- 2. Ensure workstation/area remains sanitary
- 3. Replace contaminated items
- 4. Ensures containers remain closed when not in use
- 5. Kit remains sanitary
- 6. Avoids cross contamination

Candidates you have 6 minutes remaining.

Candidates, please stop working.

All scoring has been completed for this section. We will now proceed to the next section of the examination.

The next section is <u>Facial Service</u>. Please perform a facial and demonstrate massage manipulation. You have 17 minutes to complete this section. You will be informed when you have 9 minutes remaining.

You may begin.

Facial - Time Allowed: 17 minutes

ALL TASK LINES ASSOCIATED WITH THIS SECTION MUST BE PERFORMED ON A MODEL TO RECEIVE PROCEDURE AND SAFETY CRITERIA POINTS.

Procedure Criteria (1 point each):

- 1. Sanitize/clean hands
- 2. Prepare the model for service
- 3. Apply cleansing cream
- 4. Demonstrate at least one facial manipulation
- 5. Remove massage cream
- 6. Apply astringent, freshener, or toner

Safety Criteria (1 point each):

- 1. Properly dispose of waste material
- 2. Ensure workstation/area remains sanitary
- 3. Ensure draping is maintained throughout service
- 4. Replace contaminated items
- 5. Ensure containers remain closed when not in use
- 6. Kit remains sanitary
- 7. Avoid cross contamination

Candidates you have 9 minutes remaining.

Candidates, please stop working.

The next section is <u>Haircutting Service</u>. Please perform a haircut service which involves removing one inch of hair throughout the entire head using shears and clippers. You have 37 minutes to complete this section. You will be informed when you have 18 minutes remaining. Models will be dismissed all together at the end of this section once all scoring has been completed.

You may begin.

Haircutting - Time Allowed: 37 minutes

THIS SECTION CAN BE PERFORMED ON A MODEL OR A MANNEQUIN.

Procedure Criteria (3 points each):

- 1. Sanitize/clean hands
- 2. Prepare the model/mannequin for service
- 3. Perform a scalp analysis
- 4. Use freehand clipper cutting throughout entire nape area
- 5. Use clipper-over-comb from nape to parietal ridge
- 6. Use clipper-over-comb from the bottom of the sideburn area to parietal ridge
- 7. Use finger-and-shear to cut top area
- 8. Use arching technique
- 9. Ensure haircut is blended using shear-over-comb
- 10. Ensure haircut is balanced
- 11. Clean up loose hair from model/mannequin
- 12. Clean hair off workstation and sweep hair from floor



Safety Criteria (1 point each):

- 1. Properly dispose of waste material
- 2. Ensure workstation/area remains sanitary
- 3. Ensure draping is maintained throughout service
- 4. Replace contaminated items
- 5. Ensure containers remain closed when not in use
- 6. Kit remains sanitary
- 7. Avoid cross contamination

Candidates you have 18 minutes remaining

Candidates, please stop working.

Models thank you for your participation; this concludes your involvement in the examination. You are released to exit the testing facility at this time.

All scoring has been completed for this section. We will now proceed to the next section of the examination.

The next section is <u>Blow Drying and Thermal Curling Service</u>. Please blow dry wet hair and complete curl in a section of your choice using a curling iron. You have 22 minutes to complete this section. You will be informed when you have 11 minutes remaining.

You may begin.

Blow Drying and Thermal Curling - Time Allowed: 22 minutes

ALL TASK LINES ASSOCIATED WITH THIS SECTION MUST BE PERFORMED ON A MANNEQUIN TO RECEIVE PROCEDURE AND SAFETY CRITERIA POINTS.

Procedure Criteria (1 point each):

- 1. Sanitize/clean hands
- 2. Blow dry wet hair in one quadrant of your choice
- 3. Test iron for proper temperature
- 4. Curl one sub-section of hair
- 5. Protect scalp while forming curl

Safety Criteria (1 point each):

- 1. Properly dispose of waste material
- 2. Ensure workstation/area remains sanitary
- 3. Ensure draping is maintained throughout service
- 4. Replace contaminated items
- 5. Kit remains sanitary
- 6. Avoid cross contamination

Candidates you have 11 minutes remaining

Candidates, please stop working.

All scoring has been completed for this section. We will now proceed to the next section of the examination.

The next section is <u>Chemical Application Preparation for Permanent Wave and Single Process Color Retouch Services</u>. You have 10 minutes to complete this section. You will be informed when you have 5 minutes remaining.

You may begin.

Chemical Application Preparation - Time Allowed: 10 minutes ALL TASK LINES ASSOCIATED WITH THIS SECTION MUST BE PERFORMED ON A MANNEQUIN TO RECEIVE PROCEDURE AND SAFETY CRITERIA POINTS.

Procedure Criteria (1 point each):

- 1. Sanitize/clean hands
- 2. Prepare the manneguin for service
- 3. Section hair into two quadrants
- 4. Apply protective cream

Candidates you have 5 minutes remaining.

Candidates, please stop working.

All scoring has been completed for this section. We will now proceed to the next section of the examination.



The next section is <u>Permanent Wave Service</u>. Please wrap a minimum of 4 rods. You will be instructed by your rater to demonstrate saturation and test curl. You will have 17 minutes to complete this section you will be informed when you have 9 minutes remaining.

You may begin.

Permanent Wave - Time Allowed: 17 minutes

ALL TASK LINES ASSOCIATED WITH THIS SECTION MUST BE PERFORMED ON A MANNEQUIN TO RECEIVE PROCEDURE AND SAFETY CRITERIA POINTS.

Procedure Criteria (1 point each):

- 1. Sanitize/clean hands
- 2. Subsection hair and wraps a minimum of four perm rods
- 3. Place bands in the proper position
- 4. Wrap perm rods with proper tension
- 5. Demonstrate saturation on all perm rods
- 6. Demonstrate a test curl to confirm curl development

Safety Criteria (1 point each):

- 1. Properly dispose of waste material
- 2. Ensure workstation/area remains sanitary
- 3. Ensure draping is maintained throughout service
- 4. Replace contaminated items
- 5. Ensure containers remain closed when not in use
- 6. Kit remains sanitary
- 7. Avoid cross contamination

Candidates you have 9 minutes remaining.

Candidates, please stop working.

All scoring has been completed for this section. We will now proceed to the next section of the examination

The next section is <u>Single Process Color Retouch Service on Four Subsections</u>. Please apply product for a single process color retouch and assume there is 1 inch of regrowth. You have 10 minutes to complete this section. You will be informed when you have 5 minutes remaining.

You may begin.

Single Process Color Retouch -Time Allowed: 10 minutes

ALL TASK LINES ASSOCIATED WITH THIS SECTION MUST BE PERFORMED ON A MANNEQUIN TO RECEIVE PROCEDURE AND SAFETY POINTS.

Procedure Criteria (1 point each):

- 1. Perform strand test
- 2. Perform patch test
- 3. Apply color product
- 4. Ensure no chemical products are left on mannequin's facial skin or ears

Safety Criteria (1 point each):

- 1. Properly dispose of waste material
- 2. Ensure workstation/area remains sanitary
- 3. Ensure draping is maintained throughout service
- 4. Replace contaminated items
- 5. Kit remains sanitary
- 6. Avoid cross contamination

Candidates you have 5 minutes remaining.

Candidates, please stop working.

All scoring has been completed for this section. We will now proceed to the next section of the examination

The last section is <u>End of Examination Disinfection</u>. You have 10 minutes to complete this section. You will be informed when you have 5 minutes remaining.

You may begin.



End of Examination Disinfection - Time Allowed: 10 minutes Safety Criteria (1 point each):

- 1. Dispose of used materials
- 2. Disinfect workstation and clean work area
- 3. Remove all supplies, materials, and/or personal belongings

Candidates you have 5 minutes remaining.

Candidates, please stop working.

All scoring has been completed for this section.

CANDIDATE FINAL INSTRUCTIONS:

This concludes the practical examination. Please be seated at your assigned station to wait for your score report. Barring any computer related problems, it should only take approximately 5 to 10 minutes to generate the report. Once you have received your score report you are required to leave the testing facility immediately. Please be sure to read and review your score report in its entirety. Raters or proctors are not allowed to discuss your examination or its result. For questions or concerns please wait 24 hours and then contact PSI customer service. Thank you and have a great day.





TEXAS CLASS A BARBER EXAMINATION REGISTRATION FORM

Before you begin. . .

Read the Candidate Information Bulletin before filling out this registration form. You must provide all information requested and submit the appropriate fee. PLEASE TYPE OR PRINT LEGIBLY. Registration forms that are incomplete, illegible, or not accompanied by the proper fee will be returned unprocessed. Registration fees are not refundable or transferable.

1. Legal Name:	. Registration jees are not rejur	nauble of transferable.	
Fir	rst Name	Last Name	Middle Name
2. Student Permit Number:			
3. Mailing Address:			
Nun	nber, Street (Must be a physical	address, PO Boxes are NOT accepted)	Apt/Ste
City	,	State Zip Coc	 de
4. Telephone: Home	<u> </u>	Office	
5. Email:		_@	
6. Examination: (Check one)	Written Examination only (\$50	0) Practical Ex	amination only (\$72)
Note: You must pass the Writter	າ Examination before you can p	pay for and schedule the Practical Exam	mination.
	 money order, company check, or on it. Cash and personal checks	r cashier's check. Make check or money s are not accepted.	order payable to "PSI" and write
If paying by credit card, check or	ie: 🗆 VISA 🗅 MasterCard 🗅	American Express Discover	
Card No:		Exp. Date:	
Card Verification No:	three digits on the sign	number may be located on the back of the nature strip) or on the front of the card the card account number).	
Billing Street Address:		Billing Zip Code	e:
Cardholder Name (Print):		Signature:	
8. I am submitting the Exam Ad	commodation Request form ar	nd required documentation.	Yes No
		gistration form (and/or telephonically t ure. I have read and understand the ex	
Signature:		Date:	

Complete and forward this registration form with the applicable examination fee to:
PSI Services LLC * ATTN: Examination Registration TX CO
3210 E Tropicana * Las Vegas, NV * 89121
Fax (702) 932-2666 * (833) 333-4741 * TTY (800) 735-2929

www.psiexams.com

If you are using a live model, you MUST bring this form to your Practical examination. If your model is under the age of 18, this form MUST be completed and signed by the model's parent or legal guardian and presented on the day of your Practical examination. If you do not have a completed form at the time of the examination, you will not be allowed to take the examination and you will forfeit your fees.

Release of Liability & Indemnity Agreement

This release of liability and indemnity agreement is being entered into so that PSI Services LLC ("PSI") will permit me to participate as a live model in connection with the Texas Barber & Cosmetology practical skills examinations conducted at (the "Event").

I HEREBY ACKNOWLEDGE THE INHERENT RISKS OF PARTICIPATING AS A LIVE MODEL FOR A PERSON DEMONSTRATING BARBER OR COSMETOLOGY SKILLS. Participation in any such activity necessarily involves risks of injury. I realize the risks include but are not limited to: allergic reactions; infection; negligence by others including, without limitation, barber or cosmetology personnel; inattention of others; misuse of supplies or equipment; equipment that may be or become damaged; and accidents that may or may not be foreseeable. I acknowledge that the above list is not inclusive of all possible risks associated with such activities and I agree that this list in no way limits the extent or reach of this release. I VOLUNTARILY ASSUME ALL RISKS, WHETHER FORESEEABLE OR NOT, WITH FULL KNOWLEDGE AND APPRECIATION OF THE DANGER AND RISK INVOLVED.

I acknowledge that no representations or warranties of any kind whatsoever have been made to me regarding my qualifications or ability to participate in the Event, or regarding any of the services to be performed in connection with the Event. I acknowledge that PSI does not supervise barber and cosmetology test activities, including without limitation, at the Event.

RELEASE AND INDEMNITY: I voluntarily agree to assume all risk of personal injury, including paralysis and death, and damages that may occur arising out of or relating to the Event. I, ON BEHALF OF MYSELF AND MY SPOUSE, FAMILY, ASSIGNS, HEIRS, REPRESENTATIVES, EXECUTORS, AND ADMINISTRATORS, HEREBY KNOWINGLY AND INTENTIONALLY WAIVE AND RELEASE, HOLD HARMLESS, AND AGREE TO DEFEND AND INDEMNIFY PSI, ITS SUCCESSORS, ASSIGNS, OFFICERS, EMPLOYEES, AFFILIATED ORGANIZATIONS AND AGENTS, AND EACH OF THEM, FROM ALL LIABILITIES, CLAIMS, DEMANDS, LOSSES, COSTS AND EXPENSES, INCLUDING REASONABLE ATTORNEYS' FEES, ARISING BY REASON OF ANY SUCH PERSONAL INJURY, DAMAGE, PARALYSIS, OR DEATH THAT MAY RESULT. THIS RELEASE SHALL BE EFFECTIVE EVEN IF THE LOSS, DAMAGE OR INJURY WAS NOT FORESEEABLE OR RESULTS OR HAS RESULTED FROM THE ACTIVE OR PASSIVE NEGLIGENCE, WRONGFUL ACTS, OMISSIONS, BREACH OF WARRANTY OR STRICT TORT LIABILITY OF PSI OR THE OTHER PARTIES RELEASED.

I UNDERSTAND THAT I AM NOT TO ASSIST OR AID THE BARBER OR COSMETOLOGY EXAMINEE IN ANY WAY IN CONNECTION WITH THE EXAMINATION AND THAT DOING SO WILL INVALIDATE A CANDIDATE'S EXAMINATION RESULTS.

I understand that this release is a contract. I expressly state that I have read, understand and am familiar with all its provisions and that I sign it of my own free will. I further expressly agree that this release, waiver and indemnification agreement is intended to be as broad and as inclusive as is permissible under the laws of the State of California and that if any portion of this agreement is held to be invalid, the balance shall, notwithstanding, continue in full force and effect.

Live Model	Parent or Legal Guardian (if under the age of 18)
Name:	Name:
(Please Print)	(Please Print)
Signature:	Signature:
Date:/	Date:/



EXAMINATION ACCOMMODATIONS OR OUT-OF-STATE TESTING REQUEST FORM

All examination centers are equipped to provide access in accordance with the Americans with Disabilities Act (ADA) of 1990. Applicants with disabilities or those who would otherwise have difficulty taking the examination may request Exam Accommodations.

REQUEST ACCOMMODATION VIA ONLINE

Applicants with disabilities or those who would otherwise have difficulty taking the examination should request for alternative arrangements by Clicking Here. You will be contacted via email within 48 hours.

Requirements for examination accommodation requests:

You are required to submit documentation from the medical authority or learning institution that rendered a diagnosis. Verification must be submitted to PSI on the letterhead stationery of the authority or specialist and include the following:

- Description of the disability and limitations related to testing
- Recommended accommodation/modification
- Name, title and telephone number of the medical authority or specialist

If you prefer you may fax this form, along with supporting documentation, to (702) 932-2666 or email it to

*You may email your out-of-state request to <u>OutofStateRequest@psionline.com</u>.

Original signature of the medical authority or specialist

REQUEST ACCOMMODATION VIA FAX OR EMAIL

examaccommodations@psionline.com. After 4 days, PSI Exam Accommodations will email you confirmation of approval with instructions for the next step. _____ ID#: ___ Legal Name: __ Last Name First Name Address: Street City, State, Zip Code Telephone: (______) _____ - ____ Email Address: ______ Cell Check any examination accommodations you require (requests must concur with documentation submitted): Reader (as accommodation for visual impairment Extended time or learning disability) (Additional time requested: _____ ☐ Large-print written examination Request for a translated examination (this request does not require additional documentation) □ *Out-of-State Testing Request (this request does not You will be advised of the cost once PSI receives the quote require additional documentation) for the translation. This fee will be paid by the candidate. Site requested:

YOU MUST BE APPROVED BY TDLR TO TAKE THIS EXAMINATION

PSI Services LLC 3210 E Tropicana Las Vegas, NV 89121