# BEST OF THE 60'S

# MYSTERY SERIES BY MICHELLE RENEE HIATT

#### **SERIES INFO:**

This is a Mystery Quilt series intended for my followers and will be a Technique Building Series for the Star 60 tool.


- Each week will take you **step-by-step through all the fabulous units and blocks** you can make with this tool. There will be over 24 techniques shared throughout the length of the series.
- Multiple Membership levels are available for this series for nominal fees.
  - o For both Membership levels, the earlier you enroll in the series, the lower the price.
  - Since there are a lot of new techniques with this Mystery, the Clue & Class Membership will offer weekly step-by-step online videos that can be watched repeatedly, whenever you like.
- As always, each week, the **Blog will feature a mini-pictorial** and a couple quick tips for each week's block(s) and remain online. However, the Blog will not have the detailed measurements, those are in the Clues and **the Clues will only be** available through a membership.
- **Recommendation:** For those needing/wanting additional help, I highly recommend the Clue & Class Membership Option which will give you that extra help with step-by step guidance.

### QUILT SIZE AND REQUIREMENTS:

- Quilt Size: Large Throw/Double
- Tool Required: <u>Star 60</u>
- Fabric Requirements
  - o 26-30 Fat Quarters
    - Ideally made up of 4 Colorways, dual Complimentary color plans will work great. See my fabric recommendations below to get a better idea of what I will be using. You can elect to reserve one or both of those fabric selections or select your own fabric. Note: From mid-October to early-November, I will be offering tips on fabric selection on my weekly Blog: Sew on the Go Blog
  - o Background: 4 ¾ 5 Yards
  - o Border: 2 <sup>2</sup>/<sub>3</sub> 3 Yards (includes Binding)

# FABRIC RECOMMENDATIONS:

- For my main selection, I am partnering with Island Batik
  - Fabric Line: Peacock Galore A fabulous line by Claudia Pfeil
  - Note: There are only 20 fabrics in the line, so I am doubling my FQ for the Fuchsia-Purples and Oranges fabrics.
  - The following Shops have fabric kits prepared and are taking pre-orders:
    - The Yankee Quilter (PURCHASE HERE)
    - Quilter's Obsession (PURCHASE HERE)
- For my alternate selection, I'm partnering with Moda
  - Fabric Line: A Blooming Bunch A fun line by Maureen McCormick (from the Brady Bunch)
  - The following Shops have fabric kits prepared and are taking pre-orders:
    - The Yankee Quilter (PURCHASE HERE)
    - Pennington Quilt Works (PURCHASE HERE)



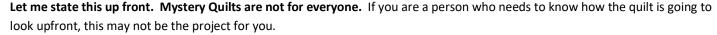



# BEST OF THE 60'S

# MYSTERY SERIES BY MICHELLE RENEE HIATT

# **CLUES & DATES:**

- The Clues, providing construction steps, will be released weekly on Friday
  afternoon. The estimated start date is December 4th. This may be delayed
  a week, depending on when the fabric is delivered to the Quilt Shops.
- There will be **24 Clues including the reveal.** The series will run for 24 active weeks.
- Clues to be released by 4pm Eastern, on Friday, except for Christmas and New Year's week. They will be released on Saturday, December 26<sup>th</sup> and Saturday, January 2<sup>nd</sup>.
- The Clues will provide the construction task for the week, with step-by-step instructions.
  - o Each week, the Clue should take the average quilter 2-3 hours.
  - o On the last week, and in Clue #24, you will get the final construction steps and the mystery will be revealed.
- The clues are for personal use only and are not to be shared.





when the Clue is released, you will be able to immediately download the Clue.  The Clues will be available throughout the series and for 4 weeks after the final reveal.  You will be limited to 3 downloads per Clue.  The Clue will be encoded with your email address.  The Clue will be encoded with your email address.  If you elect "product updates" you will receive an email notification when the Clue is posted. Otherwise you can log in each week with a special link sent at the time of registration.  Whembership including the downloads ple downloadable Clues.  Additionally, you will have access to online/on demand weekly videos which will walk through step-by-step through the weekly technique and construction.  The Video and Clue will be available as each Clue is released.  If you agree to "receive instruction emails", you will receive an email notification. Otherwise, you can log into your Teachable account each Friday evening and access the current and prior releases.  Lifetime access to the Clues and		CLUE MEMBERSHIP	CLUE & CLASS MEMBERSHIP	PER CLUE
PURCHASE HERE     PURCHASE HERE     PURCHASE HERE	- 1	<ul> <li>when the Clue is released, you will be able to immediately download the Clue.</li> <li>The Clues will be available throughout the series and for 4 weeks after the final reveal.</li> <li>You will be limited to 3 downloads per Clue.</li> <li>The Clue will be encoded with your email address.</li> <li>If you elect "product updates" you will receive an email notification when the Clue is posted. Otherwise you can log in each week with a special link sent at the time of registration.</li> <li>Access to a private Facebook Group.</li> </ul>	<ul> <li>Membership including the downloadable Clues.</li> <li>Additionally, you will have access to online/on demand weekly videos which will walk through step-by-step through the weekly technique and construction.</li> <li>The Video and Clue will be available as each Clue is released.</li> <li>If you agree to "receive instruction emails", you will receive an email notification. Otherwise, you can log into your Teachable account each Friday evening and access the current and prior releases.</li> <li>Lifetime access to the Clues and Videos.</li> </ul>	Purchase the Clue each week.