THIS FREEBIE INCLUDES...



MORNING GREETING ACTIVITY

This Morning Greeting Dice Roll is a great way for students to greet each other by name, which creates positive relationships.



SHOW OFF STUDENT WORK

This "Smore About Me" get to know you page helps students learn about each other.

Showcasing student work helps create a positive classroom environment.



MORNING CHECKLIST

This "Morning Checklist" is one way to set students up for all-day success. Solid routines and procedures are essential to classroom management.



WHITEBOARD STRATEGY

This "5 Star Whiteboard" engagement strategy gives ALL students an opportunity to respond, which keep students engaged in learning.



SET TIME LIMITS

This "Set the Table" strategy provides a format and time limit to transition from one activity to another. Time management and smooth transitions are key to running a smooth classroom.

Do you want more strategies like THESE FREEBIES to help you transform your classroom management? Our full course offers everything you need!

CLICK HEBE

Classroom
Managment
WHEN
THE RULES
AREN'T
WORKING
with
the Corrected

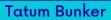




Amy Troyer

Emily Douglas







Mindy Madsen

Merning Coches CRETING THE CORRECTED TO THE CONTROLL OF THE C

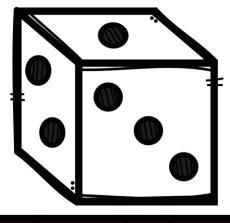


Greetings help students build relationships with each other. When students greet each other by name in a friendly and cheerful way, they feel like, "it matters that I came."

Merning CRETING

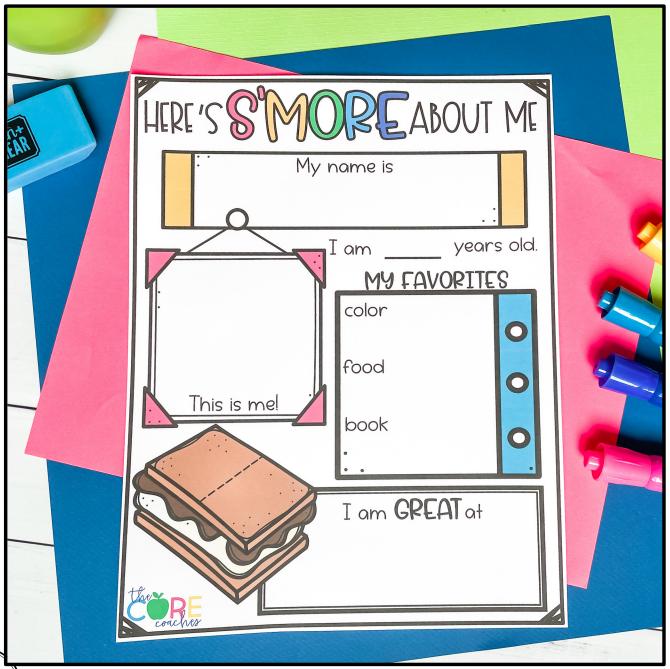
DICE ROLL

Students sit in a circle. The first student rolls the dice, counts that number of students clockwise around the circle, then greets that student by name. The greeted student rolls the dice. Continue until all students have been greeted.





the C PREcoaches

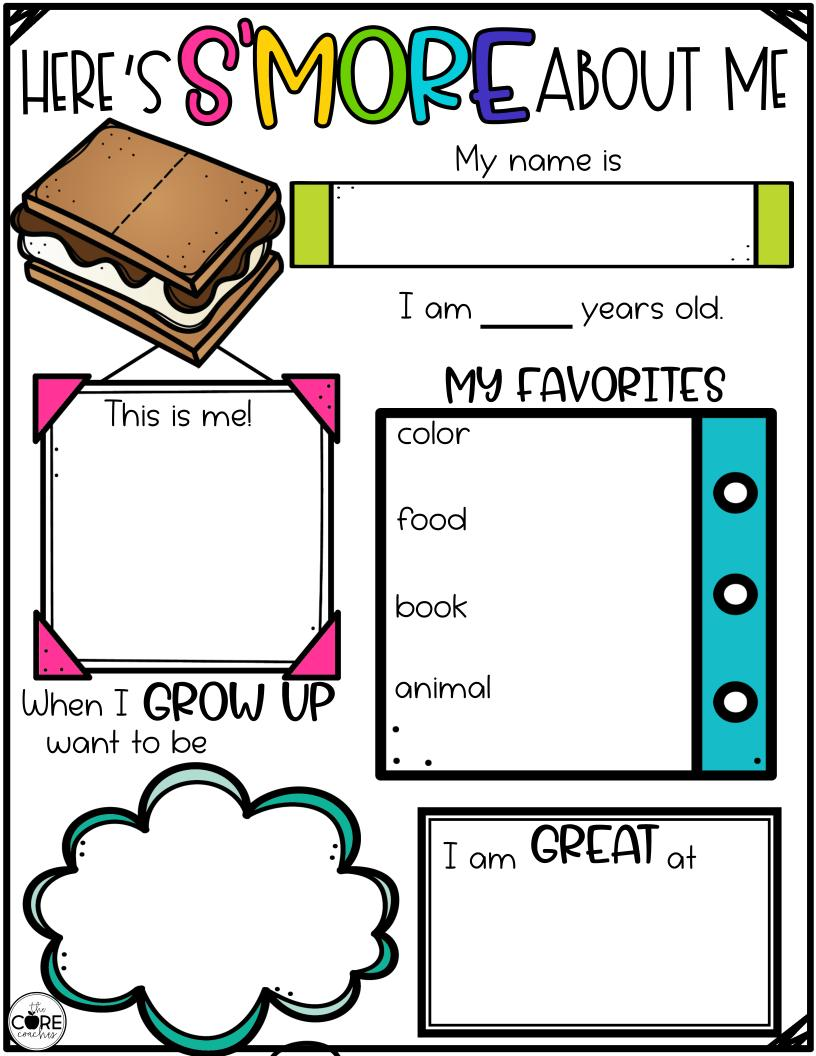
HERE'S SMORE ABOUT ME











MONING CHECKLIST

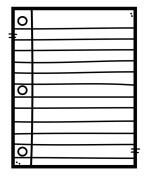








unpack backpack



turn in homework and notes



make lunch choice



do morning work







unpack backpack



turn in homework and notes



make lunch choice



do morning work







unpack backpack



turn in homework and notes



make lunch choice



do morning work







unpack backpack



turn in homework and notes



make lunch choice



do morning work

the COREcoaches







unpack backpack



turn in homework and notes




make lunch choice



do morning work

the COREcoaches

My Morning CATECKLIST


















































5 STARWHITEBOARDS Engagement Strategy

- Teacher poses question or restates a learning target/objective.
- 2. Students write answer/thinking on individual whiteboards.
- 3. Teacher scans whiteboards for understanding.
- 4. Teacher or student(s) share the correct answer.
- 5. Students who answer correctly put a small star on top of their board (don't erase)
- 6. Repeat process. When students have 5 stars on their whiteboard, they are ready for independent work.
- 7. Teacher continues working with students who need additional support

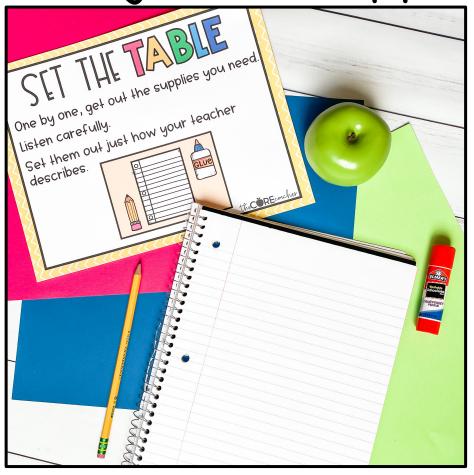
5. STARWHITEBOARDS

- 1. Listen to the lesson or question.
- 2. Write your answer/thinking on your whiteboard.
- 3. If your answer is correct, draw a small star on the top of your whiteboard.
- 4. Don't erase your stars between questions and answers.
- 5. When you have 5 stars, you are ready for independent work.




SET THE TABLE

Getting Out Supplies









TEACHER INSTRUCTIONS


Teacher calls one supply at a time and uses directional words to explain where students should set it on the desk. "Put your paper in the middle. You need a pencil on the left. Set your glue on the right."



SET THE TABLE

One by one, get out the supplies you need. Listen carefully.

Set them out just how your teacher describes.







A SNEAK PEEK OF OUR FAVORITE STRATEGIES FORM OUR FULL CLASSROOM MANAGEMENT COURSE

CLICK HERE TO VEIW FULL COURSE




















TERMS OF USE

Thank you for downloading our resource. This resource is one license for your individual classroom use and should not be redistributed, repackaged, or resold. This includes copying, printing, or digitally sharing for/with other teachers. This product may not be uploaded to the internet or stored in a public retrieval system outside the scope of your classroom. If you would like to share, please purchase additional licenses at a discounted price, or share the web link to our TPT store. You may blog/post about using this resource in your classroom when you include a link back to our TPT store or blog. We hope you find this resource useful and beneficial for your students.

Thanks, TheCoreCoaches

CREDITS

