


**Basic Operations** 

Start adjusting your embroideries with the basic features. Change colors, copy/paste, rotate, mirror, flip, and more with Basic Operations.



Filmstrip in Embroidery

Get a good overview of your designs on your workspace. Preview and manage the stitching order of the designs in your embroidery project. Improves your control of the design and lets you plan thread and color choices better.

# **Design Adjustments**

Flip, rotate, resize, order, group and more. Resize designs, while keeping the same stitch density, group designs, align designs, move, rotate and flip designs as you choose.

### **Connected Features**

Send and receive your designs from your *mySewnet*™ Cloud account and your *mySewnet*™ enabled embroidery machine.\* Get a notification when there is a new update available.

### Lettering

Add names and text to your design, using the beautiful built-in fonts or create your own. Select from 245 fonts in 18 categories, all specially designed for embroidery. Use the QuickFont Wizard to create new fonts automatically from any TrueType® or OpenType® font on your computer.

### **Super Designs**

Add fun to your embroideries with more than 2,000 fully resizable Super Designs in several different styles like outline and fill.

## Frames, Borders and Flourishes

Add these decorations to your design, choose from a large selection of premade designs. Elegant or simple lines, traditional or modern: the choice is yours with hundreds of decorations, 657 in total.

### **Encore**

Multiply your designs in different shapes. The Encore function offers several tools for repeating and aligning embroidery elements to give the look of a border or frame.

### **Endless Assistant Wizard**

Use the Endless Assistant wizard to create unique, continuous embroideries. Add alignment stitches to an embroidery so it can be stitched out in a continuous, regularly spaced sequence as many times as desired.

# Split Project Wizard

With this easy tool you can divide a large design into multiple small ones with just a few clicks. Your designs are no longer limited to your embroidery machine hoop.



# **Gold 2021**

Digitize with minimal effort with step-by-step wizards guiding you through the creative process.

# **Everything from Silver plus these features:**



### Modity Tab

Start stitch editing with the Gold package. The Modify Tab has basic stitch selection tools to cut and paste parts of designs. Also add color and stop commands as well as individual stitches.



### Spiro Design Wizard

Make new geometric designs to enhance your creativity. Some classic fun! Develop unique and playful embroidery designs. Play with a few simple settings and see exciting, multi-colored designs appear, or let the *mySewnet*™ software create a random one.



### Wizards

Create traditional automatic digitized designs with the Express Design wizard that gives you step-by-step guidance. The Project in the Hoop wizard has built-in projects like cell phone cases, pouches and more. Create stippling to fill an area or stipple around a design with the Quilt Block wizard. There are a total of 11 different wizards in the Gold 2021 package.



### **Embellish**

Decorate your embroideries visually with individual or lines of elements. Add decorations to your embroidery project and automatically get placement stitches for every decoration. Choose from beads, sequins and crystals in several different shapes, sizes and finish.

# Platinum 2021

The complete collection of tools for full control of the creative process and the most wizards in the market.\*

# **Everything from Silver and Gold plus these features:**



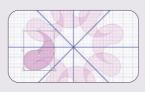
### **Vizards**

The Platinum package includes 12 different wizards; from Endless Design, Express Design, and Spiro Design Wizard to Cross Stitch, Split Project and more.



# **Wordsculpt with Custom Shapes**

Create your own custom shapes using the Draw and Paint module within *mySewnet*™ Embroidery Software. Then, with Wordsculpt, choose words to fill-in the shape to convey your idea. Add creative energy and distinct personality by changing outlines and choosing different fonts.



# **Draw and Paint**

A full redesign of Draw and Paint is more intuitive and functional than ever. Create backgrounds for Digitizing and custom outlines for Wordsculpt without leaving the program. Draw and Paint is integrated right where it needs to be.



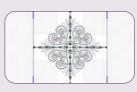
### Applique

Visually add appliqué to your project. Draw with a freehand or point line to add the appliqué shape to your embroidery. Select from several fabric options or create your own.



### **Embellishment Tool, Ribbon Embroidery**

Create your own embroideries with the perfect settings for the industry's only ribbon embroidery attachment.\*\* Just draw the shape you want and you will get stitches with the perfect settings for ribbon embroidery. You can create entire ribbon designs or add ribbon to existing designs. Mix traditional embroidery and the new and unique ribbon attachment ribbons for truly unique, and personal results.



### Stitch Editor

Reshape, restyle and improve your embroideries with ease. Edit your embroideries with a large number of object-editing features. Convert areas to different fill or satin types, add cutwork needle lines, color changes, stops and trims. Control the density before you split the design into pieces that will fit into your hoop. All this and more is available in Stitch Editor.



# **Split Design**

Splitting large designs into smaller pieces has never been so easy. Split the embroidery design with even more precision in Stitch Editor. Modify the splitting lines to get the cuts exactly where you want them.



# **Digitizing with Three Creative Modes**

The Platinum 2021 *mySewnet*™ Embroidery Software gives you the most control to digitize anything. The three different modes, Quick Create, Freehand Create or Point Create, let you choose the amount of help you want or need. Expand on your digitizing capabilities!



# Sketch'

Release your inner artist and "draw" your own stitch paintings. Create embroidery stitches as if you are using a pencil or paintbrush. Add free-motion embroidery highlights and texture to your favorite pictures, fabrics and designs. Embroider your signature or use the calligraphy feature to create beautiful monograms.



### Cross Stitch

Design attractive cross stitch embroideries with traditional quality and the speed of a machine. Create your own cross stitch patterns or use the Cross Stitcher wizard to create designs automatically.



**Basic Operations** Center In Hoop Change Colors and Color Sort Copy, Paste, Insert, Duplicate Rotate, Mirror, Flip, Scale Design Filmstrip View - NEW Thread Cache QuickFont for Embroidery Machine QuickFont for Embroidery Software **Print Worksheet Connected Features** Send and Receive from Cloud Send and Receive from Machine\* Design Adjustment Align and Group Order Resize Life View and Design Player Modify Tab Lettering Total 245 Fonts - 29 NEW Fonts Super Designs Total 2097 Super Designs - 53 NEW Sets Frames, Borders & Flourishes Total 657 - 7 NEW Sets Encore Wizards **Endless Assistant** Split Project Import Fonts from Embroidery Spiro Design - NEW Express Design Express Monogram Family Tree • • Photo stitch

Project in the Hoop - More Projects	• •
Quilt Block	. • •
Wordsculpt	
Wordsculpt - NEW Custom Shapes	
Cross Stitch	•
Draw & Paint	•
Appliqué	•
Embellish	• •
Decoration	• •
Ribbon Embroidery - NEW	
Stitch Editor	•
Stitch Morphing	•
Appliqué Creation	•
Emboss	•
Cutwork Creation	•
Density Advisor	•
Edit Pattern Fill	•
Split Design - New in Stitch Editor	•
Multi Wave Lines	•
Digitizing	•
Quick Create	•
Freehand Create	•
Point Create	•
Bezier Mode	•
Bitmap/ Vector	•
Creative Fill	•
Quick Stitch with Auto Hole	•
Satin Area and Satin Trace	•
Trace	•
Sketch - Draw with Stitches (Windows® Only)	•
Cross Stitch	•
10 Cross Stitch Types	•
Cross and Pattern Fill	
Multiply	•

www.mysewnet.com





