
Counting 1 to 5 Objects - Independent Practice Worksheet

1) Count the objects in each group. Draw a box around the group that has only 2 objects.






2) Count the objects in each group. Draw a box around the group that has only 4 objects.





3) Count the objects in each group. Draw a box around the group that has only 5 objects.





4) Circle the group that has the same number of objects as the number inside the box on the left.










5) Count the objects in each group. Draw a box around the group that has only 3 objects.







6) Circle the group that has the same number of objects as the number inside the box on the left.













7) Count the objects in each group. Draw a box around the group that has only 2 objects.













8) Count the objects in each group. Draw a box around the group that has only 5 objects.













9) Count the objects in each group. Draw a box around the group that has only 1 object







10) Circle the group that has the same number of objects as the number inside the box on the left.

5







